Consortium PSYCHIATRICUM

APPENDIX. SUPPLEMENTARY DATA TO:

Timur Syunyakov, Alexey Pavlichenko, Petr Morozov, Ilya Fedotov, Viktoriia Filatova, Arseny Gayduk, Yulia Ignatenko, Anna Spikina, Anna Yashikhina, Mikaella Patsali, Konstantinos Fountoulakis, Daria Smirnova.

Modeling Suicidality Risks and Understanding the Phenomenon of Suicidality Under the Loupe of Pandemic Context: National Findings of the COMET-G Study in the Russian Population.

Consortium Psychiatricum 2022; published online June 22. DOI: 10.17816/CP167.

This appendix is a part of the original submission.
The appendix is posted as it was supplied by the authors.

SUPPLEMENTARY 1. COMET QUESTIONNAIRE FOR THE GENERAL POPULATION (COMET-G).

A. GENERAL DATA

A1. Sex

- Male
- Female
- Other/I do not wish to define

A2. Date of Birth written with four digits (e.g., 1982)

Please enter your date of birth in the form of 4 digits (e.g., 1981, 1968, 1993 etc.)

A3. Place of residence during this period

- Capital City
- City >1 million population
- City (100.000 1 million population)
- Town (20.000 100.000 inhabitants)
- Town (<20.000 inhabitants)
- Rural area Village

A4. Marital Status

- Single
- Married (or in a civil partnership)
- Divorced (or estranged)
- Live with someone without an official relationship
- Widower
- Other

A5. How many people reside in the house you are staying in during this period (including yourself)?

- 1 (I live alone)
- 2 people
- 3 people
- 4 people
- 5 or more people

A6. How many children do you have (regardless of whether they live in the same house with you or not)?

- 0 (I do not have any children)
- 1 child
- 2 children
- 3 children
- 4 or more children

A7. Education

- Elementary school or less (no more than 9 years of education)
- High school degree or equivalent (no more than 12 years of education)
- Bachelor's degree
- Master's degree
- Doctorate (PhD)

A8. Employment

- Working at the Public Sector
- · Salaried employee at the Private Sector
- Self-employed/Freelancer
- Retired
- Unemployed
- Housekeeping
- Retirement for health reasons
- Allowance for health reasons
- Not working by choice (e.g., living via corporate earnings etc.)
- University or College Student
- Other

A9. Employment in the Health Sector

- I do not work in the Heath Sector
- Doctor
- Nurse
- Other healthcare profession with direct contacts with areas of clinical work
- · Administrative employee at a hospital
- Other hospital staff

A10. Do you continue to exercise your profession during the period of the lockdown?

- Yes
- No

B. GENERAL STATE OF HEALTH AND COVID-19

B1. In general, your health over the last month can be described as:

- Excellent
- Very good
- Good
- Moderate
- Bad

B2. Do you suffer from any chronic medical condition (for example: diabetes mellitus, hypertension, asthma, etc.)?

- Yes
- No

B3. If yes, please define your chronic medical condition:

B4. Are you a close relative or caretaker of a person that belongs to a vulnerable group?

- Yes
- No

B5. In the past, have you had any mental health problem serious enough to make you seek professional health, psychotherapy or medication treatment?

- No
- Anxiety
- Depression
- Psychosis
- · Bipolar Disorder
- Other

B6. Are you currently under any kind of treatment for your mental state? (please check all of those that are true)

- No
- Psychotherapy
- Antipsychotics
- Antidepressants
- Tranquilizers/benzodiazepines (lexotanil, xanax, tavor, etc.)

C. THOUGHTS ABOUT COVID-19

C1. Are you afraid that you will contract the coronavirus?

- Never
- A little
- Moderately
- Much
- Very Much

C2. Do you believe that the precautions work effectively or that if you are about to contract the disease, you will contract it anyway?

- Precautions work effectively
- Precautions cannot protect you

C3. Does the possibility that a member of your family could contract the coronavirus and die because of it makes you frightened?

- Never
- A little
- Moderately
- Much
- Very Much

C4. Are you afraid that in case you contract the coronavirus, some people will step away from your life and behave to you in a different way later?

- Never
- A little
- Moderately
- Much

4

Very Much

D. THOUGHTS ABOUT THE MEASURES TAKEN (PRECAUTIONS, LOCKDOWN, ETC.)

D1. According to your opinion, the a	mount of time that	you spend outside	of your house t	for reasons not
regarding your work during this perio	od is:			

- Minimum
- Less than humanly necessary
- Moderate/reasonable
- Enough
- A lot
- Excessive

D2. Are you currently locked up in the house?

- Completely
- To a high degree
- Partially
- Not at all

D3. According to the instructions given by WHO, it is necessary for some precautions to be taken in order to prevent the spread of the virus. Do you believe that you take adequate precautions?

- Not at all
- A little bit
- Moderately
- Much
- Very Much

D4. Do you believe that that you have received sufficient information about the necessity of the measures taken?

- Not at all
- A little bit
- Moderately
- Much
- Very Much

E. FAMILY

E1. Do you feel the need to communicate with other members of your family during this period?

- Much less
- Less
- Same
- More
- Much more

E2. Do you want to receive emotional support from other members of your family during this period?

- Much less
- Less
- Same

- More
- Much more

E3. Are there any conflicts with the rest of your family members during this period?

- Much less
- Less
- Same
- More
- Much more

E4. Has the overall quality of relationships with the other members of your family changed compared to the one before the quarantine, due to COVID-19?

- Much worse
- Worse
- It has not changed
- A little bit better
- Much better

E5. Do you manage to maintain a basic daily routine (waking up in the morning, regular meals and sleeping hours, activities) both yourself (if you live alone) or as a family?

- Not at all
- Somehow, but not always
- · Generally, yes
- · Clearly follow (or adhere to) a routine

E6. If you have children, how difficult is it to manage their daily life and behavior?

- Much more difficult than before
- Somehow more difficult but not always
- Same as always
- Somehow easier but not always
- Much easier than before

E7. How are your finances as a result of the outbreak?

- Much more difficult than before
- Somehow more difficult
- Same as always
- Somehow easier
- Much easier than before

F. ANXIETY

State-Trait Anxiety inventory

State questions F1-F20

F21. How much has your emotional state changed in relation to the appearance of anxiety and insecurity compared to before the COVID-19 epidemic?

- It got a lot worse
- It got a little worse
- · Neither better nor worse
- It's a little improved
- It has improved a lot

G. SADNESS & DEPRESSION/MELANCHOLY

G1. I was bothered by things that usually don't bother me.

- Rarely or none of the time (less than 1 day)
- Some of a little of the time (1–2 days)
- Occasionally or a moderate amount of time (3–4 days)
- Most or all of the time (5–7 days)

G2. I did not feel like eating; my appetite was poor.

- Rarely or none of the time (less than 1 day)
- Some of a little of the time (1–2 days)
- Occasionally or a moderate amount of time (3–4 days)
- Most or all of the time (5–7 days)

G3. I felt that I could not shake off the blues even with help from my family or friends.

- Rarely or none of the time (less than 1 day)
- Some of a little of the time (1–2 days)
- Occasionally or a moderate amount of time (3–4 days)
- Most or all of the time (5–7 days)

G4. I felt I was just as good as other people.

- Rarely or none of the time (less than 1 day)
- Some of a little of the time (1–2 days)
- Occasionally or a moderate amount of time (3–4 days)
- Most or all of the time (5–7 days)

G5. I had trouble keeping my mind on what I was doing.

- Rarely or none of the time (less than 1 day)
- Some of a little of the time (1–2 days)
- Occasionally or a moderate amount of time (3–4 days)
- Most or all of the time (5–7 days)

G6. I felt depressed.

- Rarely or none of the time (less than 1 day)
- Some of a little of the time (1–2 days)
- Occasionally or a moderate amount of time (3–4 days)
- Most or all of the time (5–7 days)

G7. I felt that everything I did was an effort.

- Rarely or none of the time (less than 1 day)
- Some of a little of the time (1–2 days)
- Occasionally or a moderate amount of time (3–4 days)
- Most or all of the time (5–7 days)

G8. I felt full of hope about the future.

- Rarely or none of the time (less than 1 day)
- Some of a little of the time (1–2 days)
- Occasionally or a moderate amount of time (3–4 days)
- Most or all of the time (5–7 days)

G9. I thought my life had been a failure.

- Rarely or none of the time (less than 1 day)
- Some of a little of the time (1–2 days)
- Occasionally or a moderate amount of time (3–4 days)
- Most or all of the time (5–7 days)

G10. I felt fearful.

- Rarely or none of the time (less than 1 day)
- Some of a little of the time (1–2 days)
- Occasionally or a moderate amount of time (3–4 days)
- Most or all of the time (5–7 days)

G11. My sleep was restless.

- Rarely or none of the time (less than 1 day)
- Some of a little of the time (1–2 days)
- Occasionally or a moderate amount of time (3–4 days)
- Most or all of the time (5–7 days)

G12. I was happy.

- Rarely or none of the time (less than 1 day)
- Some of a little of the time (1–2 days)
- Occasionally or a moderate amount of time (3–4 days)
- Most or all of the time (5–7 days)

G13. I talked less than usual.

- Rarely or none of the time (less than 1 day)
- Some of a little of the time (1–2 days)
- Occasionally or a moderate amount of time (3–4 days)
- Most or all of the time (5–7 days)

G14. I felt lonely.

- Rarely or none of the time (less than 1 day)
- Some of a little of the time (1–2 days)
- Occasionally or a moderate amount of time (3–4 days)
- Most or all of the time (5–7 days)

G15. People were unfriendly.

- Rarely or none of the time (less than 1 day)
- Some of a little of the time (1–2 days)
- Occasionally or a moderate amount of time (3–4 days)
- Most or all of the time (5–7 days)

G16. I enjoyed life.

- Rarely or none of the time (less than 1 day)
- Some of a little of the time (1–2 days)
- Occasionally or a moderate amount of time (3–4 days)
- Most or all of the time (5–7 days)

G17. I had crying spells.

- Rarely or none of the time (less than 1 day)
- Some of a little of the time (1–2 days)
- Occasionally or a moderate amount of time (3–4 days)
- Most or all of the time (5–7 days)

G18. I felt sad.

- Rarely or none of the time (less than 1 day)
- Some of a little of the time (1–2 days)
- Occasionally or a moderate amount of time (3–4 days)
- Most or all of the time (5–7 days)

G19. I felt that people disliked me.

- Rarely or none of the time (less than 1 day)
- Some of a little of the time (1–2 days)
- Occasionally or a moderate amount of time (3–4 days)
- Most or all of the time (5–7 days)

G20. I could not get "going".

- Rarely or none of the time (less than 1 day)
- Some of a little of the time (1–2 days)
- Occasionally or a moderate amount of time (3–4 days)
- Most or all of the time (5–7 days)

G21. How much has your emotional state related to the experience of joy or melancholy changed in comparison to before the COVID-19 epidemic?

- It got a lot worse
- It got a little worse
- Neither better nor worse
- Improved a bit
- It has improved a lot

H. PHYSICAL ACTIVITY

H1. Does exercise help you at the prevention of anxiety?

- Not at all
- A little bit
- Moderately
- Much
- Very much

H2. Do you consider that exercise is important during this pandemic?

- Not at all
- A little bit
- Moderately
- Much
- Very much

H3. Do you have increased the frequency and intensity of your physical workout during this pandemic and lockdown?

- Not at all
- A little bit
- Moderately
- Much
- Very much

H4. How much has your physical activity been affected by this epidemic of COVID-19?

- · It decreased much
- It decreased a little
- Neither decreased, nor increased
- It increased a little
- It increased much

I. NUTRITION

I1. During the days of the lockdown did you notice the need to eat larger amounts of food or eat more often?

- I eat much less than I used to
- I eat bit less than I used to
- Neither more nor less
- I eat a bit more than I used to
- I eat much more than I used to

I2. Please mark the answer that best represents you during the period of the lockdown:

- I eat in a healthier way
- My eating habits and preferences have not changed
- · I eat in a more unhealthy way

13. Please mark the answer that best represents you during the period of the lockdown:

- My body weight has significantly decreased (more than 2–3 kilos)
- My body weight has slightly decreased (less than 2 kilos lost)
- My body weight is stable
- My body weight has slightly increased (less than 2 kilos put)
- My body weight has significantly increased (more than 2–3 kilos)

J. OPINIONS ABOUT THE ORIGIN OF THE EPIDEMIC

J1. Do you believe that the COVID-19 vaccine was ready even before the virus broke out and they conceal it from us for the benefit of pharmaceutical companies?

- I don't believe it at all
- A little bit
- Maybe
- Much
- Very much

J2. Do you believe that COVID-19 was created in a laboratory to be used as a biochemical weapon for the extermination of the human population?

- I don't believe it at all
- A little bit
- Maybe
- Much
- Very much

J3. Do you believe that COVID-19 is the result of 5G technology antenna?

- I don't believe it at all
- A little bit
- Maybe
- Much
- Very much

J4. Do you believe that COVID-19 appeared accidentally from human contact with animals and it was something that generally happens and was generally expected?

- I don't believe it at all
- A little bit
- Maybe
- Much
- Very much

J5. Do you believe that COVID-19 has much lower mortality rate but there is misinformation and terror-inducing propaganda?

- I don't believe it at all
- A little bit
- Maybe

- Much
- Very much

J6. Do you believe that COVID-19 is a creation of the world's powerful leaders to create a global economic crisis?

- I don't believe it at all
- A little bit
- Maybe
- Much
- Very much

J7. Do you believe that CONID-19 is a sign of divine power to destroy our planet?

- I don't believe it at all
- A little bit
- Maybe
- Much
- Very much

K. INTERNET

K1. The information and use of the internet worry me about the issue regarding the COVID-19:

- Not at all
- A little
- Moderately
- Much
- Very much

K2. Generally, most of the internet sources regarding information about COVID-19 are misinforming/misleading:

- Not at all
- A little
- Moderately
- Much
- Very much

K3. Due to the conditions, the internet takes up more of my time than usual:

- Not at all
- A little more
- Moderately more
- Much more
- Too much

K4. How much do you use the social media while in isolation at home?

- More than before
- The same as before
- Less than before

K5. Have you acquired internet-related habits that you did not have before (for example: created a Facebook account, engaging in cybersex or gambling)?

- Yes
- No

L. SLEEP DURING THIS PERIOD

L1. The quality of my sleep has changed recently. It is:

- Much worse
- A little bit worse
- The same (neither worse nor better)
- A little better
- Much better

L2. I tend to stay up late and sleep for many hours during the day.

- Almost never
- Rarely
- Sometimes
- Often
- Almost always

L3. I take sleeping pills to help me sleep at night.

- Almost never
- Rarely
- Sometimes
- Often
- Almost always

L4. I am having dreams in which I feel trapped, over the last 3 weeks.

- Almost never
- Rarely
- Sometimes
- Often
- Almost always

M. SMOKING, ALCOHOL AND SUBSTANCES USE

M1. Smoking before the epidemic:

- I didn't smoke
- I was smoking

M2. Alcohol use before the epidemic:

- I did not drink much
- I drank a lot (more than one drink or its equivalent every day)

M3. Use of illegal substances before the epidemic (e.g., hashish):

- I did not use it
- Occasionally and rather rarely
- Often

M4. During lockdown, you smoke compared to before:

- More than before
- Same as before
- Less than before

M5. During lockdown, you drink alcohol compared to before:

- More than before
- Same as before
- Less than before

M6. While isolated at home, you use illegal substances compared to before:

- More than before
- Same as before
- Less than before

N. SEXUALITY

N1. How would you characterize the frequency of your sexual intercourse?

- Clearly inadequate
- Rather inadequate
- Neutral
- Rather satisfactory
- Clearly satisfactory

N2. Due to the new lockdown conditions, has your desire for sexual intercourse increased or decreased?

- Has decreased a lot
- Has decreased slightly
- Remains the same
- Has increased slightly
- Has increased a lot

N3. How much pleasure and satisfaction do you get from your current sex life?

- Not at all
- A little bit
- Moderate
- Much
- Very much

N4. Do you think sex helps you deal with your daily stress and anxiety?

- Not at all
- A little bit
- Moderate
- Much
- Very much

O. THOUGHTS ABOUT DEATH

O1. Are you afraid that you are going to die?

- Not at all
- A little bit
- Much
- Very much

O2. Do you ever think that it would be better if you were dead?

- Not at all
- A little bit
- Much
- Very much

O3. Do you think that it is a wonderful thing that you are alive?

- Not at all
- A little bit
- Much
- Very much

O4. Have you ever felt that it's worth living?

- Not at all
- A little bit
- Much
- Very much

O5. Do you think of harming yourself physically?

- Not at all
- A little bit
- Much
- Very much

O6. Do you often think of committing suicide if you have the chance?

- Not at all
- A little bit
- Much
- Very much

O7. Do you make plans concerning the method to use in order to end your life?

- Not at all
- A little bit
- Much
- Very much

O8. I am thinking of committing suicide, but I won't do it.

- Not at all
- A little bit
- Much
- Very much

O9. Do you enjoy your life?

- Not at all
- A little bit
- Much
- Very much

O10. Are you feeling tired from your life?

- Not at all
- A little bit
- Much
- Very much

O11. How much has your tendency to think about death and/or suicide changed, compared to before the outbreak of COVID-19?

- Very much increased
- Increased a bit
- · Neither increased, nor decreased
- Decreased a bit
- · Very much decreased

O12. Have you ever hurt yourself in any way deliberately, during your whole life so far?

- Never
- Once
- 2–3 times
- Many times

O13. Have you ever attempted suicide, during your whole life so far?

- Never
- Once
- 2–3 times
- Many times

P. SPIRITUALITY AND PSYCHOLOGICAL REFECTIONS

P1. Over the last 2–3 weeks, my religious/spiritual inquiries have been increased.

- Not at all
- A little bit
- Much
- Very Much

Table S1. Raking weighing analysis results for weights estimation

Residence	Age group	Study sample						General population				Weight	Weight
		Female Male		Male	Ot			Female		Male		for females	for males
		n	%	n	%	n	%	n	%	n	%		
Urban	18-19	250	6,0%	145	6,0%	20	11,3%	1002920	2,1%	1032244	2,7%	208	5621
	20-24	988	23,6%	589	24,2%	71	40,1%	2423483	5,0%	2478405	6,4%	792	4622
	25-29	723	17,3%	322	13,2%	19	10,7%	3485952	7,2%	3486801	9,0%	4208	9622
	30-34	577	13,8%	374	15,4%	31	17,5%	4994271	10,3%	4838869	12,5%	7148	12562
	35-39	459	11,0%	302	12,4%	11	6,2%	4834437	10,0%	4604932	11,9%	10372	15786
	40-44	401	9,6%	283	11,6%	10	5,6%	4346520	9,0%	3983125	10,3%	9487	14901
	45-49	341	8,2%	200	8,2%	4	2,3%	3976024	8,2%	3548805	9,2%	13146	18560
	50-54	177	4,2%	91	3,7%	4	2,3%	3506089	7,2%	2978904	7,7%	25973	31387
	55-59	111	2,7%	63	2,6%	3	1,7%	4127242	8,5%	3185005	8,2%	44768	50182
	60-64	75	1,8%	31	1,3%	3	1,7%	4379491	9,0%	2989857	7,7%	78633	84047
	65-69	47	1,1%	17	0,7%	0	0,0%	3903079	8,0%	2307891	6,0%	111331	116744
	70-74	24	0,6%	6	0,2%	1	0,6%	2944243	6,1%	1544337	4,0%	170867	176281
	75-79	3	0,1%	4	0,2%	0	0,0%	1524733	3,1%	650355	1,7%	283032	288446
	80-84	4	0,1%	2	0,1%	0	0,0%	1931702	4,0%	676858	1,8%	595957	601371
	85+	1	0,0%	2	0,1%	0	0,0%	1158560	2,4%	361072	0,9%	706605	712019
Village	18-19	55	10,8%	39	10,0%	2	7,1%	347087	2,3%	369860	2,7%	19526	24940
	20-24	143	28,2%	119	30,5%	12	42,9%	931637	6,2%	998889	7,3%	18527	23941
	25-29	65	12,8%	48	12,3%	3	10,7%	903971	6,0%	1128034	8,2%	23527	28940
	30-34	75	14,8%	55	14,1%	2	7,1%	1219469	8,1%	1475693	10,7%	26467	31880
	35-39	40	7,9%	37	9,5%	2	7,1%	1248112	8,2%	1379539	10,0%	29691	35104
	40-44	52	10,3%	36	9,2%	3	10,7%	1227904	8,1%	1253794	9,1%	28806	34219
	45-49	21	4,1%	27	6,9%	1	3,6%	1220778	8,1%	1192272	8,7%	32465	37879
	50-54	17	3,4%	10	2,6%	2	7,1%	1218401	8,0%	1165642	8,5%	45291	50705
	55-59	19	3,7%	10	2,6%	0	0,0%	1479143	9,8%	1358287	9,9%	64086	69500
	60-64	8	1,6%	6	1,5%	1	3,6%	1533880	10,1%	1300144	9,5%	97952	103366
	65-69	7	1,4%	2	0,5%	0	0,0%	1268370	8,4%	924520	6,7%	130649	136063
	70-74	3	0,6%	0	0,0%	0	0,0%	862943	5,7%	539084	3,9%	190185	
	75-79	2	0,4%	1	0,3%	0	0,0%	510231	3,4%	230026	1,7%	302351	307764
	80-84	0	0,0%	0	0,0%	0	0,0%	709688	4,7%	268323	2,0%		
	85+	0	0,0%	0	0,0%	0	0,0%	466623	3,1%	144389	1,1%		

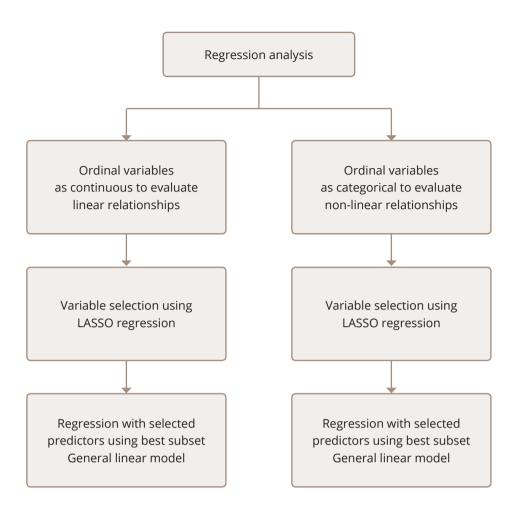


Figure S1. Flowchart of regression analysis.

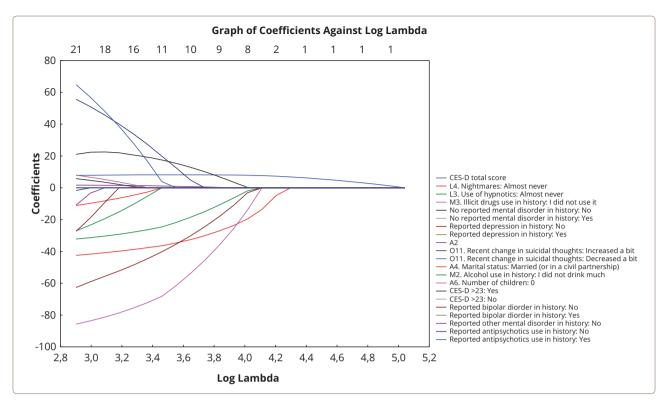


Figure S2. Evolution of variables coefficients across log Lamda scores based on results of LASSO regression analysis with ordinal variables treated as continuous.

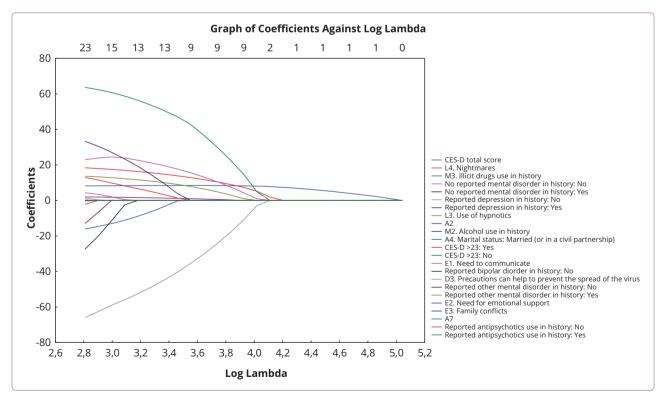


Figure S3. Evolution of variables coefficients across log Lamda scores based on results of LASSO regression analysis with ordinal variables treated as categorical.